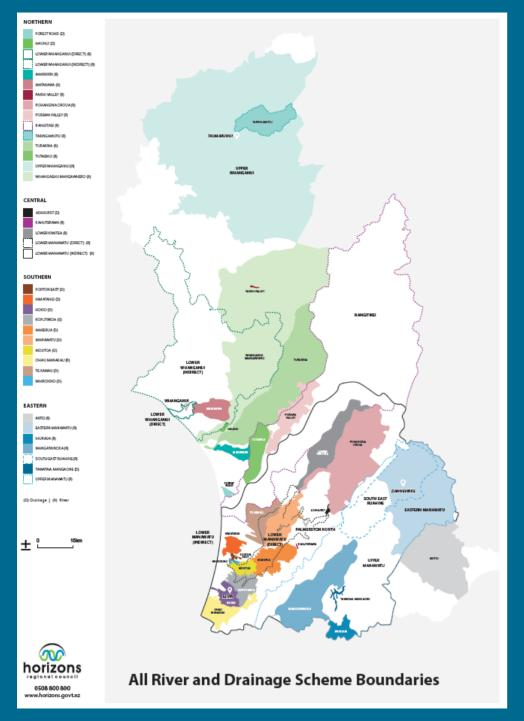


2020-2021 Annual Plan Consultation River Management Activity Group KOPUTAROA DRAINAGE SCHEME



# Horizons River Management

- 32 staff with a current operating budget of \$11.8M
- 34 River and drainage schemes
- Providing protection/benefit to 10 urban areas and 75,000 hectares of rural land



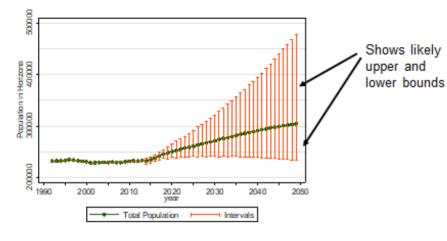


- 1,270km of river channel
- 1,100km of drain
- 23 pump stations with a total discharge capacity of 43m<sup>3</sup>/s
- 53 detention dams that store 4.3 million cubic metres of floodwater
- 500km of stopbanks





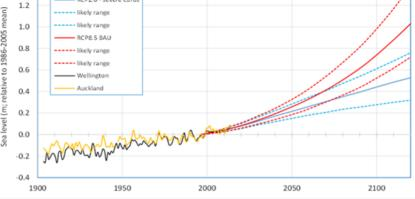
The population within the region is likely to grow to over 300,000 by 2050.



Annual growth for 1995-2015 was almost 0% For 2015-2048 population projected to grow at an average of 0.9%



AR5 global mean sea-level projections extended to 2120 (RCP2.6 & RCP8.5) spliced with annual MSL from Wellington and Auckland



#### Horizons rainfall projections

High emissions scenario at 2040 RCP 8.5 RCP 8.5 RCP 8.5 RCP 8.5

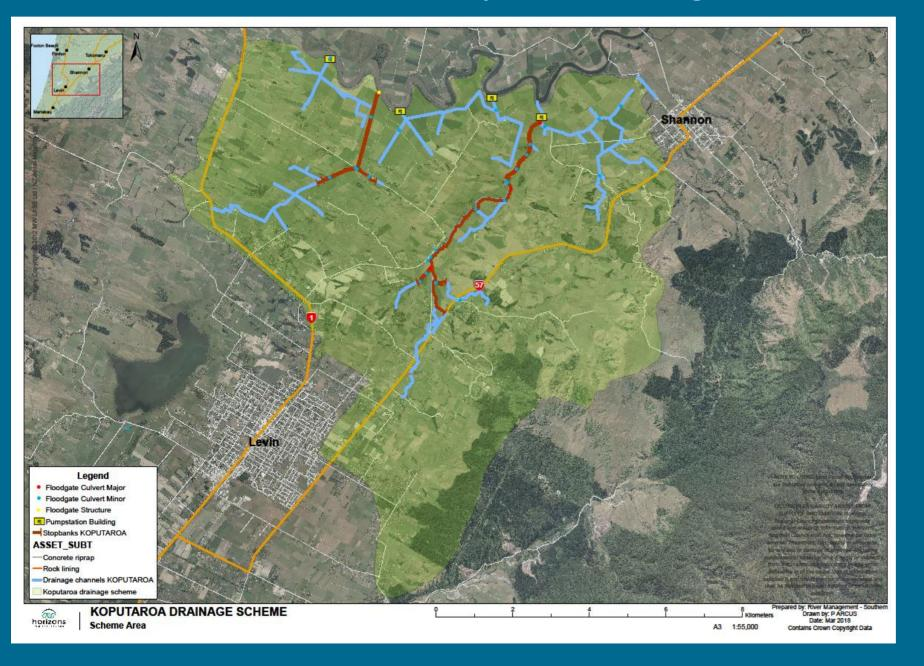
1.4

### Significant river management issues for the Region

- Operational reliability
- Sediment build-up reducing flood protection standards
- Urban growth
- Climate change



### **Koputaroa Drainage Scheme**



#### **Scheme Facts**

- Scheme Assets.
  - 39 floodgated culverts
  - 52 km of drainage channels
  - 4 Pump station
  - 16 km Stopbanks
- Total Asset Value: \$8,910,053.
- Scheme Area 9,940ha.
- Predominantly servicing dairy, horticultural land and an increasing number of lifestyle blocks.



## **KOPUTAROA DRAINAGE SCHEME**

#### **Strategic Direction**

With a comprehensive review of the scheme currently underway this will ultimately guide the strategic direction of the scheme going forward.

#### Aim

Maintain the existing network of drainage channels and flood protection and review the remaining life of the scheme major assets.

#### Scheme Design Criteria

- Drainage Channels:
  - Design is based on a 3-5 year rainfall event.
  - Drain full drainage coefficient of 25mm/day.
- Culverts:
  - Designed based on drain full plus 30%.
  - Designed for a 50mm head loss over the culvert.



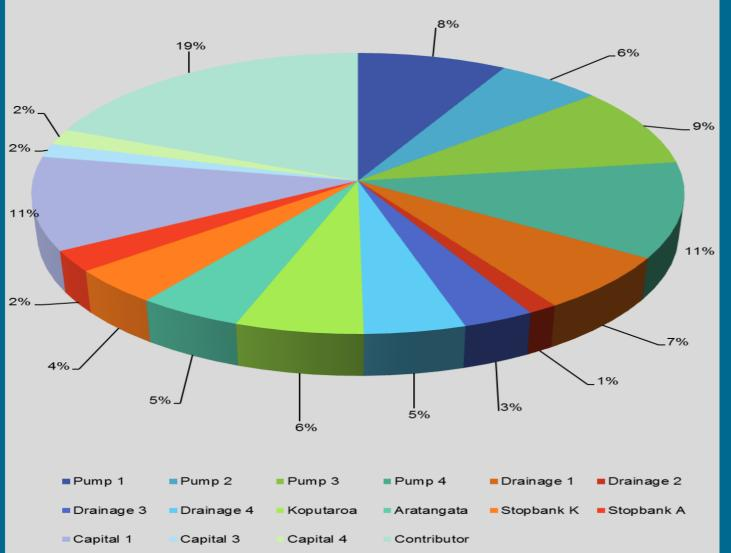
### **KOPUTAROA DRAINAGE SCHEME**

#### Scheme Design Criteria Continued

- Stopbanks:
  - Below the Railway Design RL = 5.58 with LB 200mm below design and RB 50mm below design.
    Estimated 30 year protection standard.
- Pumping
  - Pumping Co-efficient:
    - Pump 1 = 14.4mm/ha/day
    - Pump 2 = 12.5mm/ha/day
    - Pump 3 = 12.3mm/ha/day
    - Pump 4 = 12.9mm/ha/day



# **Scheme Funding**

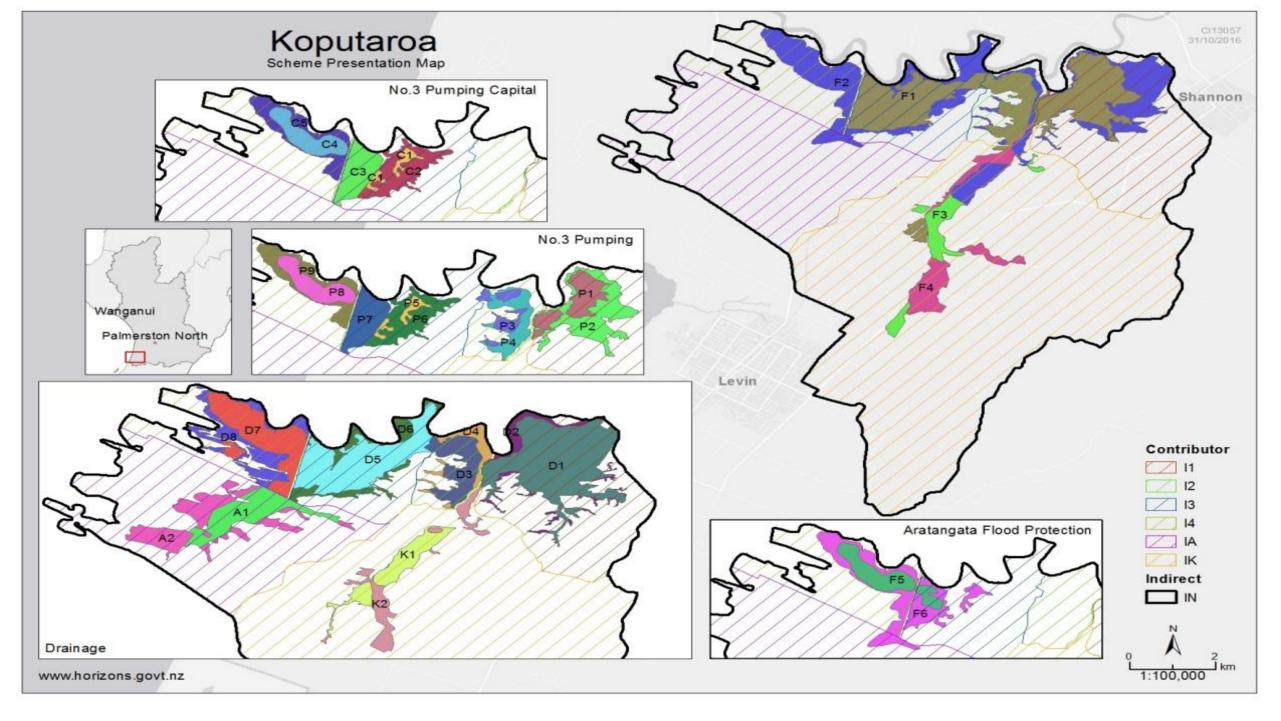


#### **Funding Policy**

The Schemes funding comes from three revenue sources:

- Targeted Rates differential targeted rates levied on properties directly benefiting from or causing the need for the work. 80% of scheme cost.
- General Rates uniformed rate levied over all properties in the Horizons Region. 20% of the scheme cost.
- Other income Revenue from lease land, forestry blocks, scheme reserves, etc. held by the scheme. This is used to reduce the level of the targeted rate



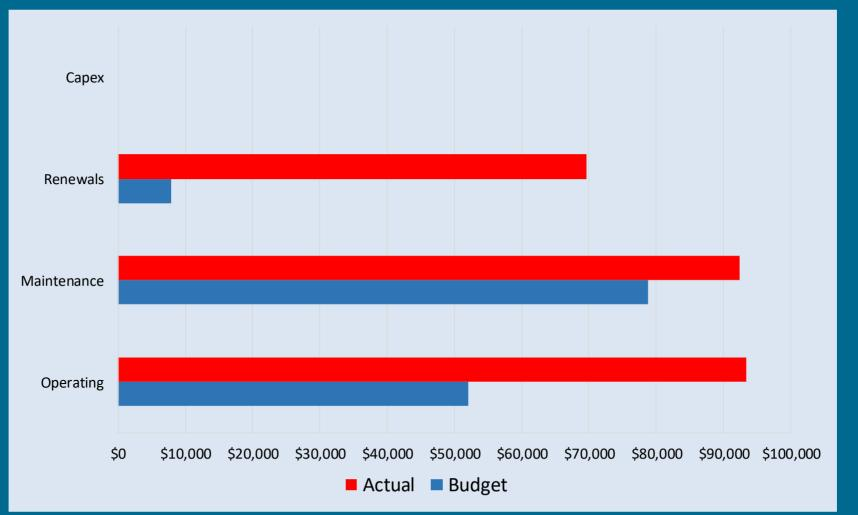


### Key Activities and Issues: 2019-20

- Scheme Expenditure
  - Expenditure is on track to be within the original budget.
  - Power cost continue to be high compared with the budgeted amount.
- Works Activity
  - Drain maintenance program is currently being prepared and work will hopefully be underway before the end of the month.
  - Koputaroa No.1 Pump Station: No.1 pump pulled for servicing.
  - Otherwise activity within the scheme has been quite.
- Review/Audit
  - Review of scheme classification. (In Progress)
  - O&M Manuals for scheme pump stations. (On Hold)

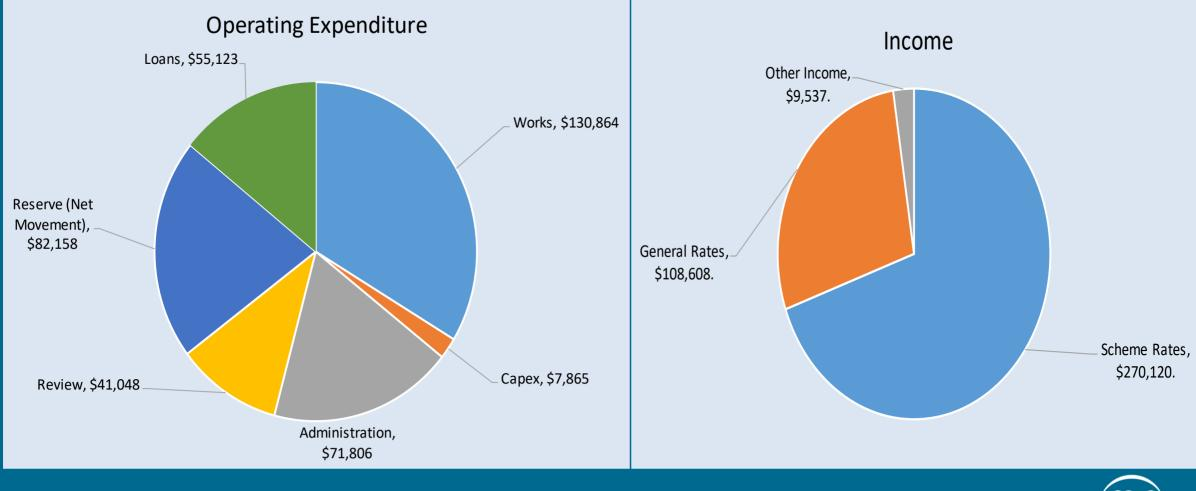


# Works Budget vs Actual: 2019-20





# Income and Expenditure: 2019-20





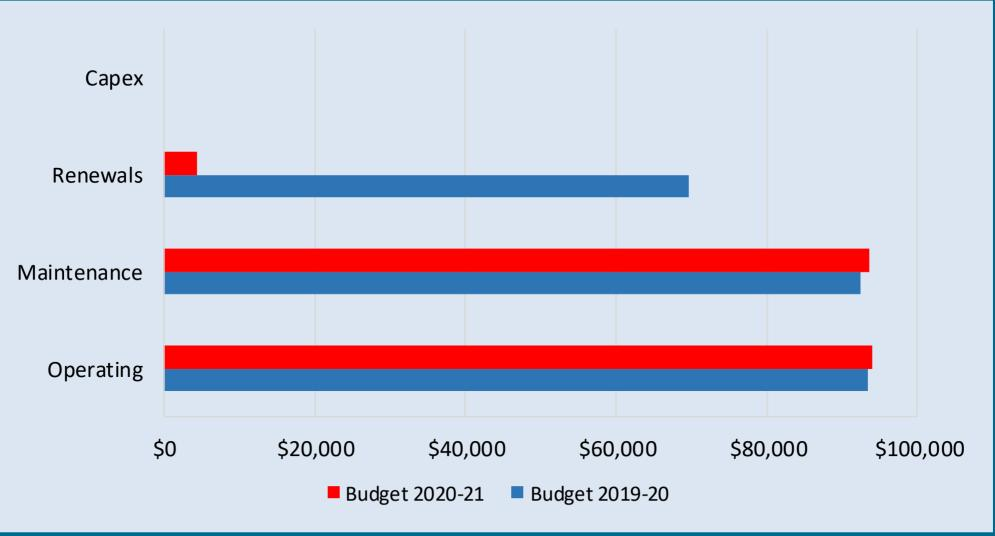
## Key Activities and Issues: 2020-21

### • Scheme Budget

- Scheme Rate increase of 0%. (\$493)
- Increase in scheme management cost, Insurance and design cost.
- Increase in drawdown from Emergency Reserve Fund to \$10,000.
- Works Activity
  - On going maintenance of scheme assets.
- Review/Audit
  - Review of scheme classification
  - O&M Manuals for scheme pump stations.

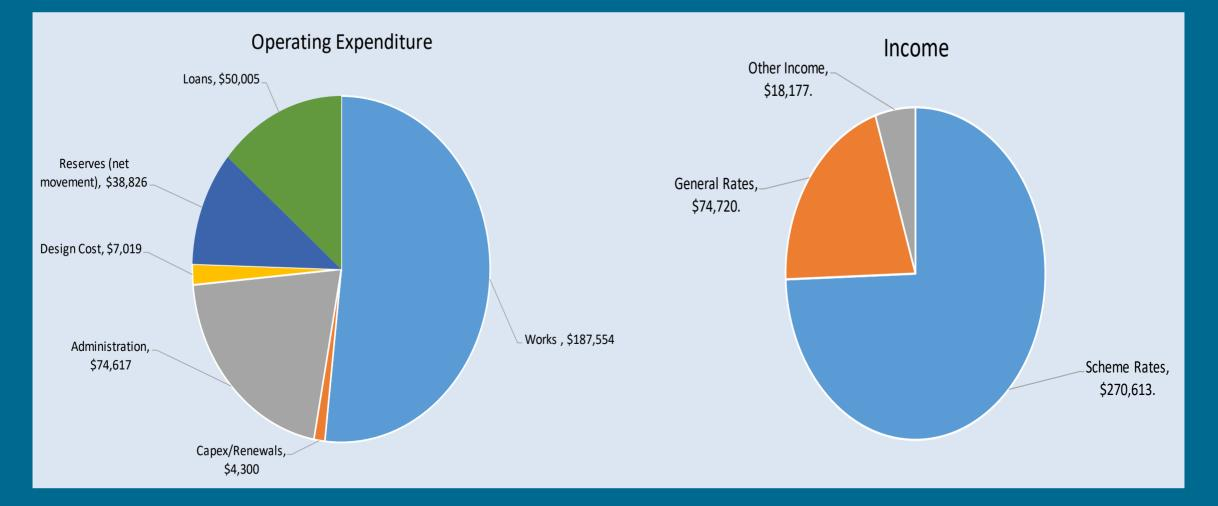


### Works Budget 2019-20 vs 2020-21



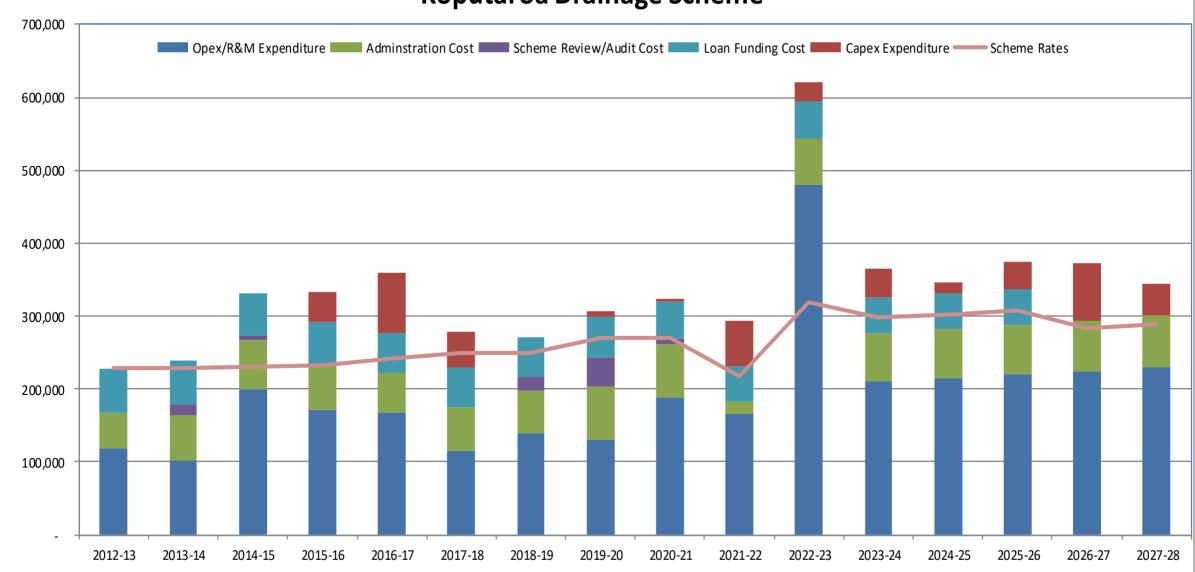


# Income and Expenditure 2020-21

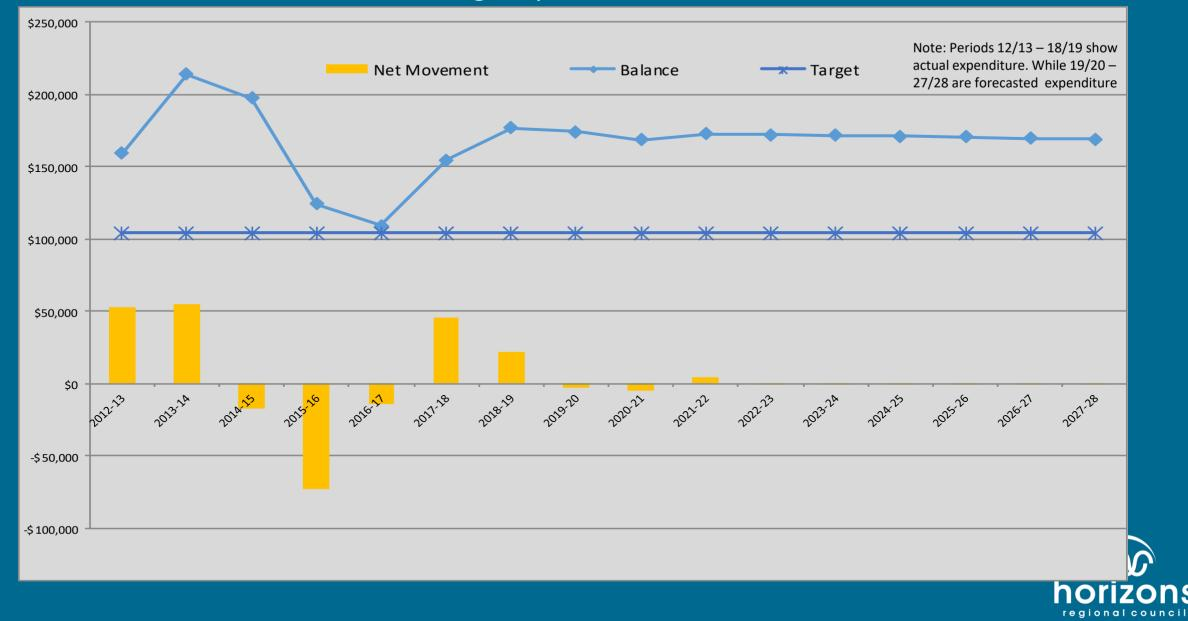




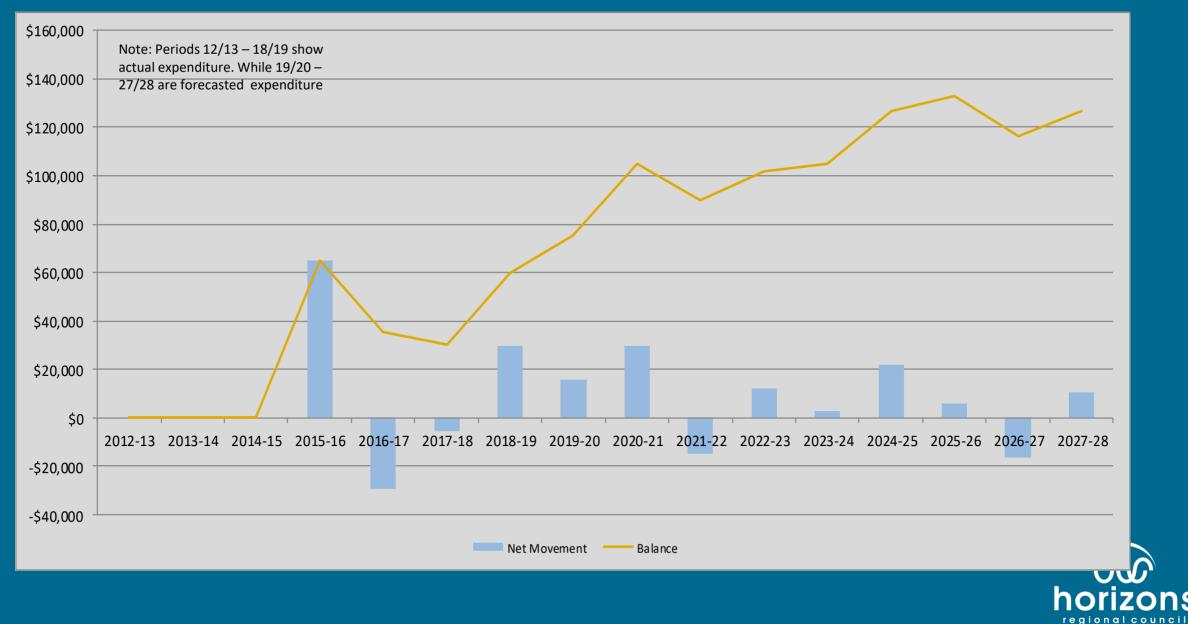
### Koputaroa Drainage Scheme



#### **Emergency Reserve Balance**

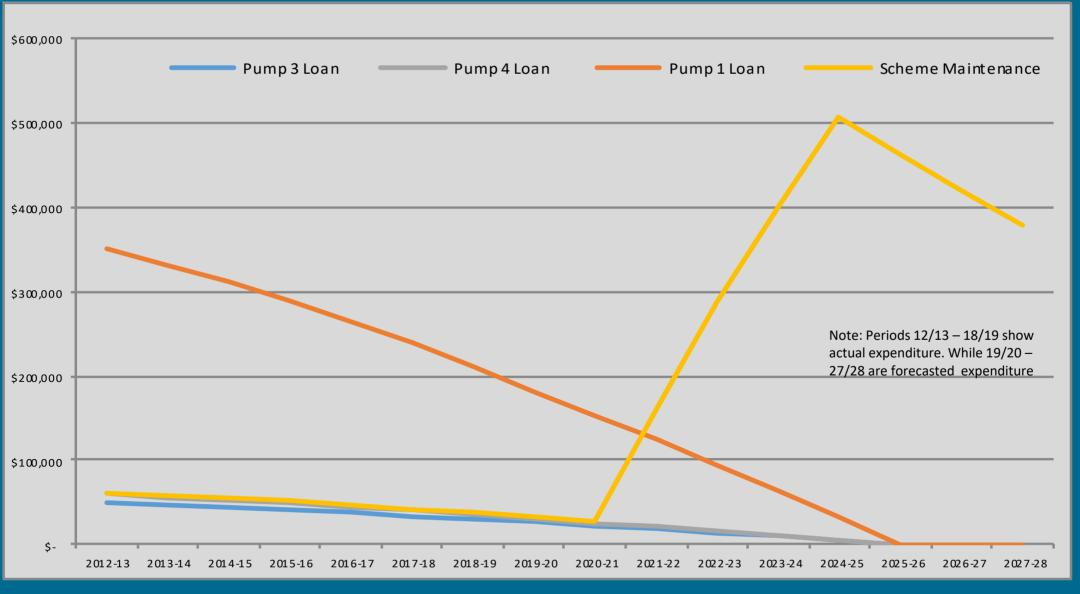


### Renewal Reserve Balance



15

#### Loan Account Balance





### Issue Arising From 2019 Catchment Community Meeting

Issues	Action Required	Who	Comment
NONE			



# The End

